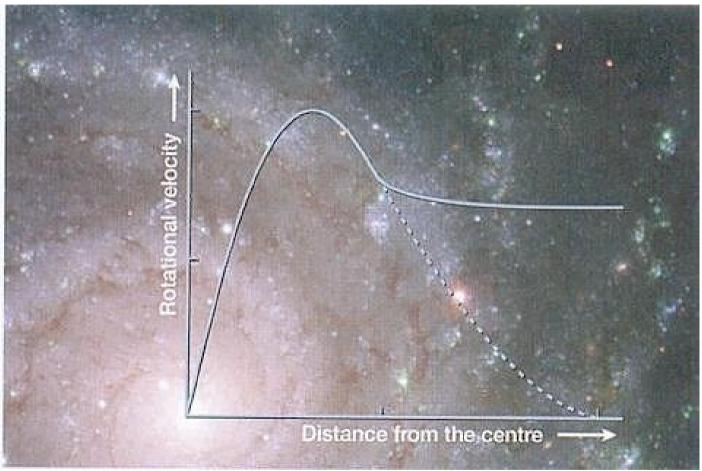
Solid-state Cryogenic Scintillators for Particle Detectors



Connor Behan 7ccb@queensu.ca

Maïca Clavel Patrick Nadeau Marc-Antoine Verdier Philippe Di Stefano

The Dark Matter Problem



- Thought to contribute most of the mass in the universe.
- Possibly in the form of WIMPs Weakly Interacting Massive Particles (that are very hard to detect).


WIMP Detection Experiments



- SuperCDMS currently in Soudan, MN.
- Planning to move to Sudbury, ON in near future.

SNOLAB





- Famous for the Sudbury Neutrino Observatory.
- Ultra-low cosmic ray background.
- 2km underground in the Vale/Inco Creighton mine.
- Deepest cleanroom in the world.
- Home to > 5 particle physics experiments.

Cryogenic Dark Matter Search





- Germanium target nucleus at mK temperatures.
- Phonon (heat) signal causes superconducting to normalconducting transition in thin film.
- Ionization signal detected by semiconductor.
- Ratio discriminates between electron recoil (background) and nuclear recoil (WIMP).

Scintillators


- Ionization-phonon devices are currently the most sensitive dark matter detectors but have a restricted range of targets.
- Understanding backgrounds and confirming a signal will require more target nuclei → investigate cryogenic scintillation-phonon detectors.
- A scintillator emits light when a particle interacts in it (WIMP, gamma, neutron, etc).
- The number of photons "light-yield" is roughly proportional to energy but the proportionality constant depends on temperature.

Our goal is to characterize the evolution of light yield and time constants as a function of temperature.



The Experiment


- Gifford McMahon cryostat with 3.4K base temperature.
- Optically accessible.
- Temperature can be adjusted with Joule heating.



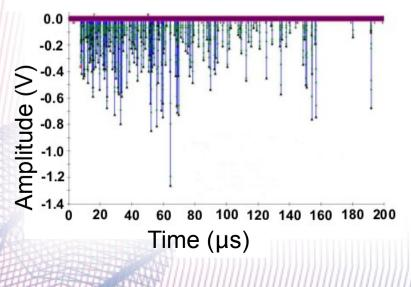
Sample holder

Quartz windows

The Experiment




BGO Scintillation Event at 20K



- Scintillation light is collected by photomultiplier tubes.
 - For a scintillation, photons may arrive exponentially in time.
 - The crystal is excited by events from a radioactive source that arrive randomly in time.

Double-Coincidence



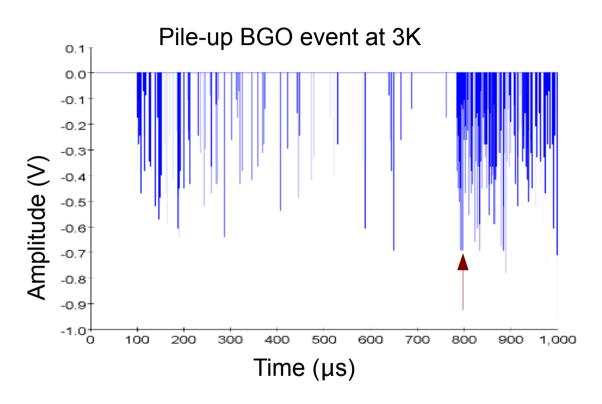
 $^{22}_{11}$ Na \rightarrow^{22}_{10} Ne $+e^++\nu+\gamma$

- Two 5mm x 10mm x 20mm Bi4Ge3O12 equidistant from the source.
- Positron gives us back-to-back 511keV gammas in addition to the 1.2MeV.

Definition of an Event

- Step 1: PMT 1 sees a photon from the hot crystal at t1.
- Step 2: PMT 2 sees a photon from the hot crystal at t2 less than 30ns later.
- We now have a coincidence at t2.
- Step 3: PMT 3 sees a photon from the cold crystal at t3.
- Step 4: PMT 4 sees a photon from the cold crystal at t₄ less than 900ns later.
- We now have a coincidence at t4.
- If t4 came less than 900ns after t2 we have a double coincidence or an "event".
- Data is collected starting at t4 (with a 10% pretrigger).
- The time t1 is recorded as the start of the scintillation.

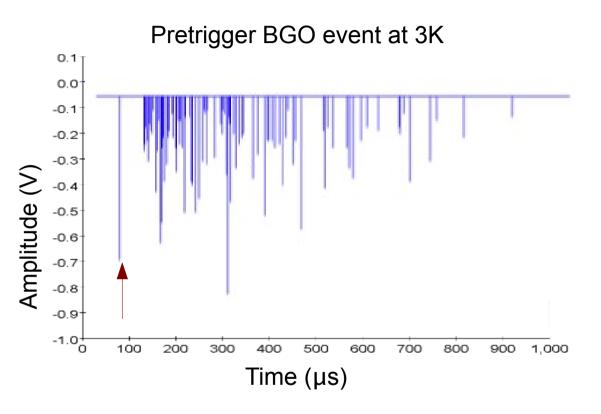
Cutting out Events



• A run may have pile-up (more than one scintillation in a recorded event).

 Cut events where the mean arrival time of photons relative to the start is too high.

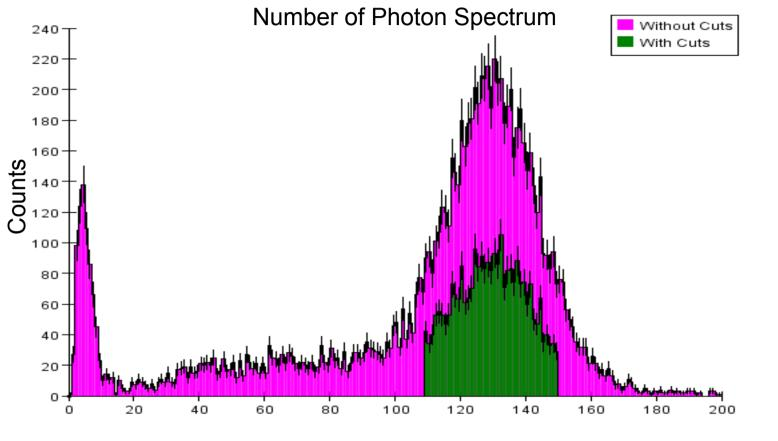
Cutting out Events



 The tail of a previous event can make an event appear to have started very early.

> Cut events where the first photon arrived too early in the pretrigger region.

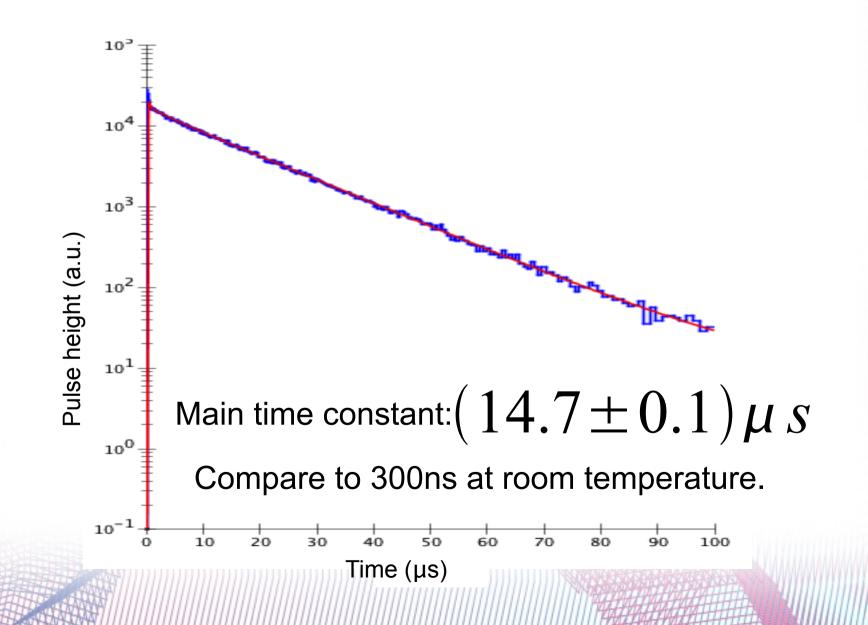
Cutting out Events



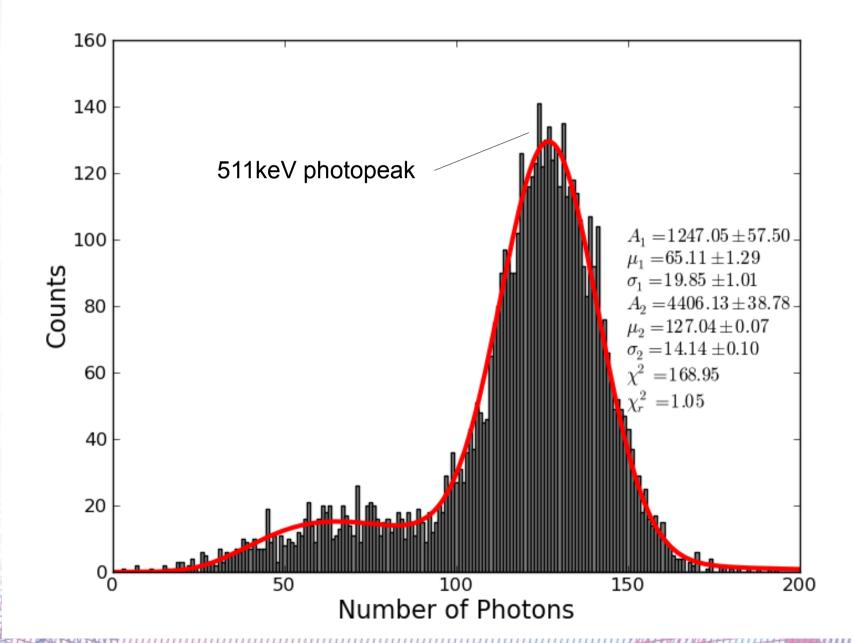
Number of Photons

 Only keep events in the photopeak because it is a well-defined population (guards against pileup from 1.2MeV photons, backscattering, etc).

Typical Average Pulse Fit (40K)



Typical Spectrum Fit (5K)

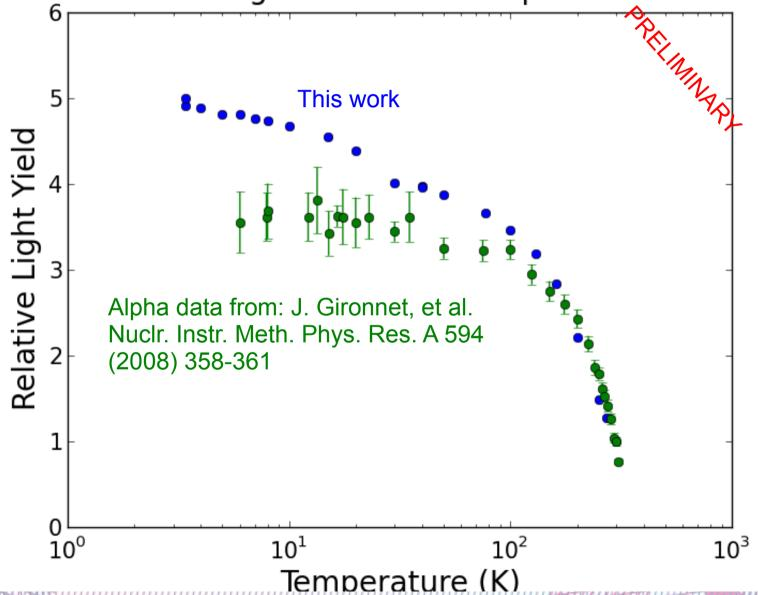


Method

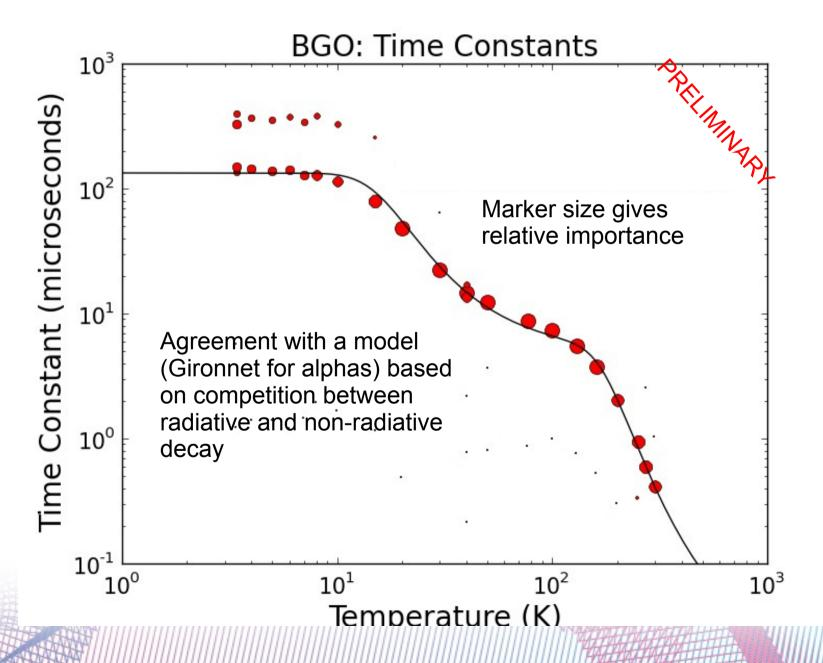
- Set the sample temperature.
- Wait for it to stabilize.
- Read in 10,000 events (~12 hours).
- Perform initial reduction (done on HPCVL grid).
- Perform reanalysis (cuts).
- Possibly change the acquisition window.
- Repeat.

Light Yields vs T

Evolution of Light Yield with Temperature in BGO

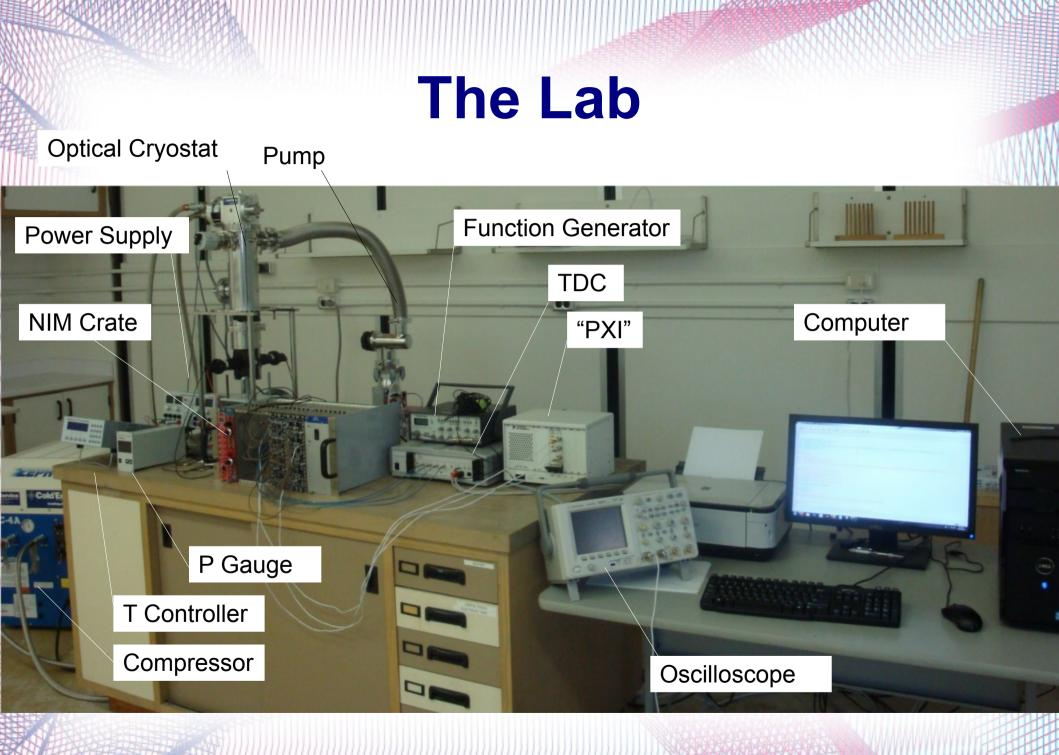


Time Constants vs T



Conclusions

- Detecting dark matter is still an open problem.
- Low temperature scintillators can help solve it.
- Queen's has a test facility for characterizing them which has demonstrated success with BGO from 300K to 3.4K.
- Light yield for BGO increases by a factor of 5 for gammas – significantly more than with alphas (still being studied).
- Pulse lengthens by a factor of 1000 (like alphas).
- Positions available at SuperCDMS Queen's and SNOLAB! <u>http://www.sno.phy.queensu.ca</u> distefan@gueensu.ca



Thanks for listening!